
# WESTERBEKE GENERATOR

# The "low profile" 7.6 KW is back!



7.6/5.7 EGTD Diesel Generator

# A Quiet, Compact "Mini 8"

A favorite among OEMs and boat owners where there is limited space for a full 8kW, the 7.6kW is a popular low speed, "quiet" alternative. The 3-cylinder, 7.6 EGTD incorporates a tuned air intake silencer and four point vibration mounts for smooth, quiet operation. A unique AC generator with short, "pancake" design and an engine with smartly fit components result in a highly compact generator set for the most demanding installations. The 7.6 EGTD is only 20.5 inches high, 28.4 inches long and features one-side serviceability, making it a perfect solution for tight guarters.

### Lightweight and Reliable

Powered by a lightweight rugged "industrial" engine, the 7.6 EGTD continues to support the strong record of reliability Westerbeke has built supplying product to the United States Navy and Coast Guard as well as commercial vessels and pleasure craft world-wide.

#### **Longer Life and Easier Maintenance**


The engine operates at a low 1800-rpm and is fresh water cooled, via heat exchanger, for longevity. The generator windings are NEMA class "H" insulated and double vacuum epoxy impregnated to increase protection against the harsh marine environment. Easy access to most servicing points and individually removable top and side panels of the optional sound enclosure contribute to easier maintenance.

# **Full Torque, Power Take-Off Interface**

A customer sourced, electric clutch and hydraulic pump can be mounted to the full torque, power takeoff interface for use with such items as bow or stern thrusters, compressors, winches and emergency "get home" systems.

#### **Five Year Limited Warranty**

This generator set is backed by Westerbeke's 5-year limited warranty. The presence of Westerbeke in over 65 countries around the world provides customers with easy access to parts, service and technical support word-wide. Established in 1937, Westerbeke is committed to providing its customers with quality products and unequaled after sales support.



7.6/5.7 EGTD Diesel Generator

#### Standard Features

- Remote instrument panel with 15' extension harness
- Unit mounted start-stop
- Electronic governing
- Safety shut-downs: overspeed, underspeed, low battery voltage and low oil pressure, high exhaust and high coolant temperature
- A.C. circuit breaker
- 50 amp battery charging alternator
- Power take-off interface
- Self-bleeding fuel system
- One-side serviceability
- Fresh water cooling and coolant recovery tank
- 45 degree water injected exhaust elbow
- Gear driven raw water pump
- Tuned air intake silencer
- Anti-vibration mounts fail safe rubber type
- Lube oil drain hose and drip tray
- Oil fill top and side
- Belt quard
- Operators' manual and parts list
- 5 year limited warranty
- Meets CARB & U.S. EPA regulations

# Standard Remote Instrument Panel









#### **Generator Design**

**DESIGN:** Brushless, four pole, revolving, power takeoff. **VOLTAGE REGULATION:** Standard +/- 5% no load to full load. FREQUENCY REGULATION: .5 Hz (.6%) no load to full load.

INSULATION: Class "H" as defined by NEMA MG1-1.65.

TEMPERATURE RISE: Within NEMA MG1-22.40 definition when operating at full load.

**COOLING:** Cast centrifugal blower, direct connected.

**ELECTROMAGNETIC INTERFERENCE LEVEL:** Exceeds requirements for most marine radio-telephones and standard TVs.

	Electrical Characteristics					Ratings		Engine	
Model	Volts	Amps	Hertz	Phase	Wire	Power Factor	KW	RPM	Start
7.6 EGTD-614	120/240	63.3/31.6	60	1	4	1.0	7.6	1800	Remote
5.7 EGTD-514	230	24.7	50	1	4	1.0	5.7	1500	Remote

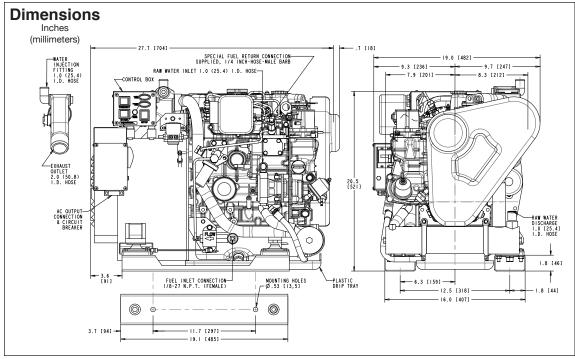
Specifications			
Number of cylinders	3 Cylinder vertical in-line		
Туре	4 cycle		
Displacement	58.09 cu. in. (.952 liter)		
Bore and stroke	2.99" x 2.76" (75.9 mm x 70.0 mm)		
Compression ratio	23:1		
Rated rpm @ 60/50Hz	1800/1500		
HP @ 1800 rpm	12.4		
Maximum angle of continuous operation	Not to exceed 25° in all directions		
Exhaust elbow connection	2" OD (50.8mm)		
Raw water connection	1" OD (25.4mm)		
Dry weight	406 lbs. (184 kg)		
Combustion system	Swirl type		
Aspiration	Naturally aspirated		
Lubrication system	Forced lubrication by gear pump		
Cooling system	4 quarts (3.78 liters)		
Starting aid	12 volt sheathed type glow plug		
Fuel consumption (approx.)	1800 rpm 1500 rpm		
100% load GPH (LPH)	0.93 (3.5) 0.69 (2.6)		
75% load GPH (LPH)	0.67 (2.5) 0.53 (2.0)		
50% load GPH (LPH)	0.50 (1.9) 0.39 (1.5)		
25% load GPH (LPH)	0.36 (1.4) 0.28 (1.1)		
Fuel injection pump	Bosch type		
Governor	Electronic		
Injectors	Throttle type		
Fuel Filter	Primary and secondary		
Fuel transfer pump	12 volt electric type		
Fuel supply and return piping	1/4" ID (6.35 mm) minimum		
	3/8" ID (9.53 mm) maximum		

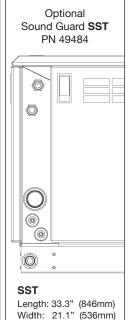
Specifications Subject to Change without Notice.

Lube oil filter	Full flow, spin-on element
Lubricant capacity	3.8 quarts (3.6 liters)
Starting motor	12 volt, solenoid, actuated shift
Alternator	50 amps (12 volts)
Cranking amps	190
Electrical system	12 volts DC, negative ground

Construction	- Engine Components
Cylinder head	Cast Iron
Cylinder block	Cast Iron
Crankshaft	Forged crankshaft, four main bearings
Valves	Overhead rotating type
Fuel System	Self-bleeding
Intake system	Tuned intake silencer for maximum noise reduction
Cooling system	Fresh water-cooled with shell and tube type heat exchanger
Exhaust manifold	Cast aluminum, fresh water-cooled

Optional Equipment
Dual station instrument panel with senders
Remote start/stop panel
Remote lube oil filter kit
Sound Guard SST
Hydro-hush muffler and fittings
Fuel/water separator
Anti-siphon valve with 1 inch stainless steel loop
Ship-to-shore switch
Power take-off adapter
"A" on board spare parts kit; "B" extended cruising spare parts kit
Hose Kit
Generator set available painted white upon request (standard red)





Height: 22.3" (566mm) Weight: 71 lbs.

(33kg)